


Vibration Analysis System for Elevator **MODEL-6601** 

Compliant with ISO18738-1



This vibration analysis system complies with the elevator ride quality standards specified by ISO. Data are collected by the equipment placed on an elevator and analyzed by a PC.

- Resolution: 0.005 m/s<sup>2</sup> (0.5 gal)
- Possible to issue a calibration certificate required by ISO
- Appended with easy-to-use software for analyzing elevator ride quality (in Japanese and English)
- 3.5" color LCD installed; waveform possible to be checked on the main body

# The easy-to-see color LCD enables reduction of erroneous measurement.

As measured waveforms are displayed on the color LCD in real time, checking whether measurement and recording are properly proceeding as expected is enabled during measurement.

#### • Highly accurate measurement enabled

Response axis:	3 axes (X, Y, Z)
Frequency range:	DC to 640 Hz
Max. acceleration:	5G (49.03 m/s²) = 4,903 gal
Resolution:	0.005 m/s² (0.5 gal)
	(value required by ISO18738-1)

Max. recording length: 10 minutes

Sampling frequency: 250, 500, 1,000, and 2,000 Hz

#### Easy to measure

The equipment is ready for conducting measurement only by placing it on an elevator and triggering the measurement. Measured data are stored in the USB memory and enabled with detailed analyses on a PC.

# Measurement style selectable in response to a particular situation





Measurement while monitoring waveforms in real time is enabled.

Measurement is enabled with the detector installed inside the main body and the casing lid remaining closed.

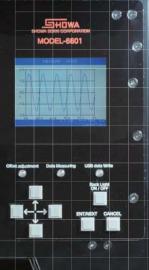
The equipment is operated by using the remote unit.

#### Measurement style (2)

HOW/

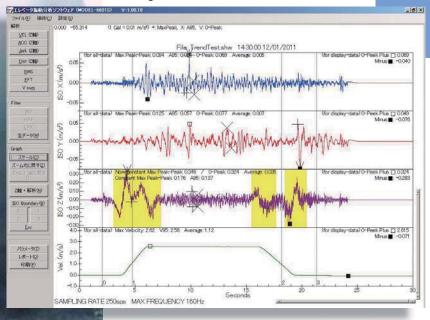




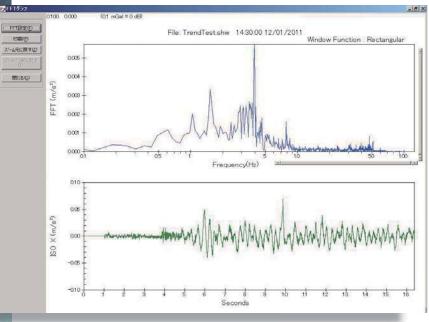


 Various analyses required by ISO18738-1 can be easily conducted by using the dedicated software.

### Analysis



• The equipment is useful for identifying causes of abnormal vibration, as frequency analysis (FFT) is also enabled.



 The measurement report required by ISO18738-1 can be easily prepared by one click.

exemp DATA_EVAluargie der (gpr Tase: 00.00.25 gpr Tase: 201.0000 rial Number 000000001 abratum Date: 2012/01/01			
	Measuremen	ta	
Vibration Irouil		111111	
Man Peak to Peak	0.023	0.029	
ANG DESIG TO PERMIT	0.001	0.010	
Construction of the second second	1 800 1		
Vitestion Irvel (nor constant)			
Man Prak to Prak	1999		
MAR PEAR TO PEAR	1100		
Vibration brasil (sussiand)			
	N N		
Man Peak to Peak	0.247		
A55	9.642		
Parlamente characteristics			
and a second in the other second	Mae	Vai	
Velocity	230	247	
	Man 1	456	
Auxircation	1490	LIM	
Deceloration	180	0.258	
	Main		
263	24		
	Report		
warest 1 a			
warest 5 b			
amerer 6 d			
auret 6 E			
auna 7 g			
mart 5 5			
and a second sec			

#### Specifications of the main body

Display	3.5" color LCD
Detector	3-axis acceleration detector; DC to 640 Hz (-3 dB)
AD converter	16 bits
Sampling frequency	Settable at 250, 500, 1,000, or 2,000 Hz.
Frequency range	Settable at DC to 80 Hz, DC to 160 Hz, DC to 320 Hz, or DC to 640 Hz.
Max. acceleration	5G (49.03 m/s²) = 4,903 gal
Output	±2V/full scale; BNC connector for each X, Y, and Z
Resolution	0.005 m/s² (0.5 gal)
Max. recording length	10 minutes
Recording means	Recorded in the USB memory appended.
Power supply	12V lithium-ion battery (continuous use of approx. 10 hrs)
Charging time	Approx. 10 hrs
Appearance of the main body and mass	300 (W) $\times$ 275 (D) $\times$ 110 (H) mm, 3 kg

#### Software specifications

Responding OS	ding OS Windows XP, Windows Vista, and Windows 7		
Responding languages	Japanese and English		
Report preparation	Responds to the requirement of "6.5 Reporting of results" in ISO18738-1.		
FFT analysis function	Window function: Rectangular, Hamming, and Hanning Can be analyzed with raw data, and results of RMS, Average, and Filter for each X, Y, and Z.		
Computing function	RMS and Average Combination of XY, YZ, XZ, or XYZ Additions of HPF and LPF (arbitrary cutoff)		
Display	Provided with screen zooming function.		
Max. value detection	Equipped with automatic detection function.		
Output	CSV file output		

#### Configuration

Standard configuration

Option

Vibration analysis system for elevator MODEL-6601	1 unit	Calibration and traceability certificates 1 set
3-axis acceleration detector	1 pc	
Detector extension cable	1 pc	
USB memory	1 pc	
Remote unit (with cable)	1 pc	
Charger,	1 pc	
Analyzing software (CD-ROM)	1 set	
Inspection Results	1 set	

### HOWA http://www.showasokki.co.jp/

#### SHOWA SOKKI CORPORATION

Head Office:	1-5-9, Kandaizumi-cho, Chiyoda-ku, Tokyo, 101-0024 JAPAN. Phone: +81-3-3866-3210 Fax: +81-3-3866-3060
Factory:	1547-1, Takao-cho, Hachioji, Tokyo, 193-0844 JAPAN. Phone: +81-42-664-3232 Fax: +81-42-664-3276 E-mail: eigyo@showasokki.co.jp



\* Specifications and designs presented in the product catalog are subject to change without notice for product improvement purposes.

Agent: